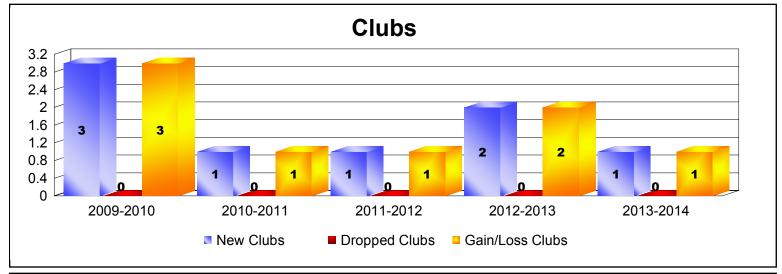
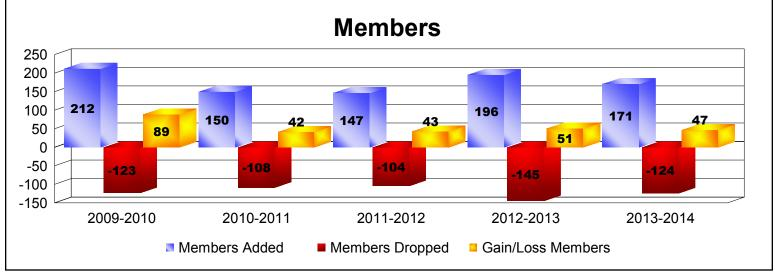
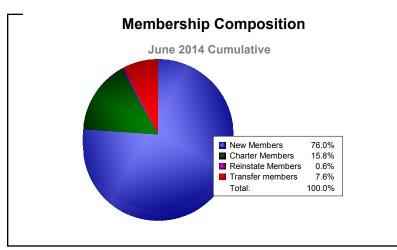
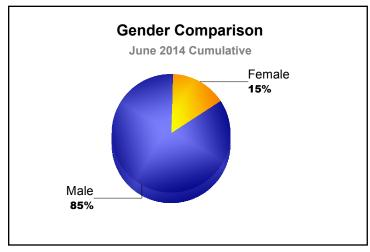
District 111SM As of June 2014 Cumulative

Year	New Clubs	Dropped Clubs	Gain/ Loss Clubs	New Members	Charter Members	Reinstate Members	Transfer Members	Total Member Added	Total Members Dropped	Gain/ Loss Members
2009-2010	3	0	3	140	63	1	8	212	-123	89
2010-2011	1	0	1	112	28	0	10	150	-108	42
2011-2012	1	0	1	115	22	0	10	147	-104	43
2012-2013	2	0	2	116	40	29	11	196	-145	51
2013-2014	1	0	1	130	27	1	13	171	-124	47
Average	2	0	2	123	36	6	10	175	-121	54









MBR0065 Page 1 of 1 9/2/2014 12:29:50PM